

### **Neighborhood Report**





Patrick Walsh, REALTOR® Keller Williams 3920 S. Rural Rd. Suite 110

Tempe, AZ 85282 Office: 480-768-9333 Fax: 480-768-9444 Mobile: 602-369-3224 email: pwalsh@kw.com

Web: PatrickWalsh.homelog.com



### **Patrick Walsh**

#### **Affiliation**

Keller Williams 3920 S. Rural Rd. Suite 110 Tempe, AZ 85282

Office: 480-768-9333 Fax: 480-768-9444 Mobile: 602-369-3224





#### **Personal Information**

Biography & Tempe Credentials for Patrick Walsh

- Patrick Walsh brings a wealth of background and experience to his Real Estate Business to better serve your needs.
- · He has lived and worked in Tempe and the Phoenix area since the late 70's.
- · He is well connected with a variety of businesses, community groups and the educational community.
- His teaching, publishing, financial services and sales background all come together to ensure that you will have the most effective and pleasant home buying and/or selling experience.
- · Working with The Walsh Team of Keller Williams Sonoran Living brings Real Estate experts and some of the most talented individuals in the local Housing Industry to your team.
- He specializes in the East Valley and Tempe, and has helped his clients buy and sell homes all over the Valley of the Sun.
- Patrick looks forward to working with you and making sure that your next real estate experience is a very memorable one...for all the right reasons....contact him today.

Patrick Walsh pwalsh@kw.com (602) 369-3224

Tempe Community Involvement
Tempe Community Action Agency: 2003-current
Tempe Rotary: Member
Rio Salado Rowing Club: Board, 2003-2005
Broadmor Neighborhood Association
Compadre High School Advisory Board

Tempe Library Board: 1986-1990





Office: 480-768-9333 email: pwalsh@kw.com Web: PatrickWalsh.homelog.com



### **Our Company**

We have been conducting business in the local area for many years. We have and continue to work hard to gain the respect of these many distinguished communities. This recognition is built upon a respect for our clients and neighbors. We hope your experience with us will further this reputation of personalized service and client satisfaction.

Our company is comprised of people who live and work in the surrounding communities. We have personal knowledge of each neighborhood's nature, and growth possibilities. Based on this we hope to find the perfect fit for you and your family. Every community is different. Whether your focus is schools, shopping, transportation, or recreational facilities our associates will draw upon their knowledge of the local areas to find the ideal property to meet your needs.

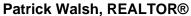
We supplement this high-touch philosophy, with a high tech edge. We have quick access to local MLS computers and software to help us analyze local market conditions.

If you are one of the growing number of real estate investors, our commercial division is more than capable to provide our clients with commercial and income property opportunities.

Our best asset is our people. Our dedicated and talented staff of professionals will make every effort to make sure your transaction goes as smoothly as possible.

We understand that we need to earn your business. We hope the level of detail found within this Comparative Market Analysis helps you with your decision making process. We want to do as much as possible to give you the information you need to price and market your most valuable asset - your home.

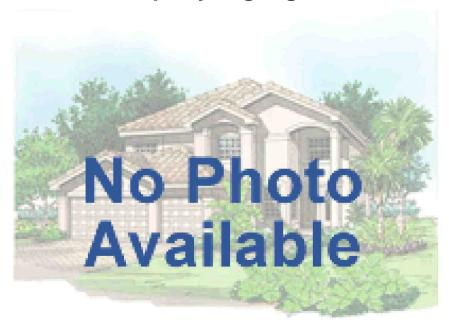








### **Property Highlights**



85284



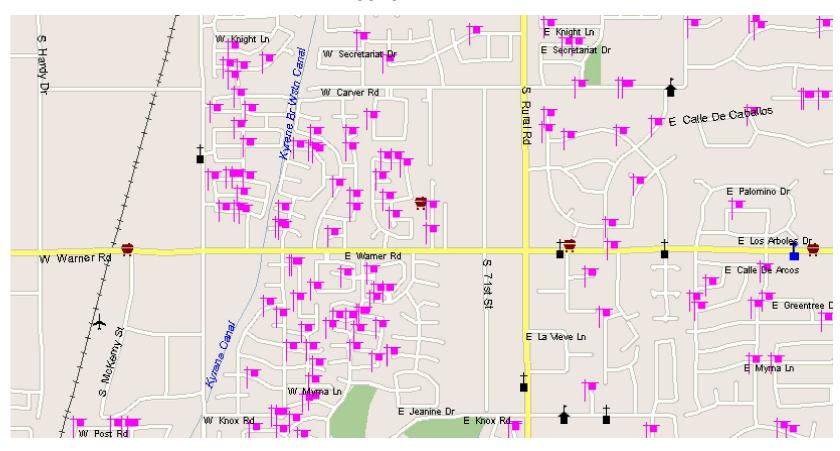




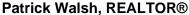
Office: 480-768-9333 email: pwalsh@kw.com Web: PatrickWalsh.homelog.com



#### **85284 TEMPE**








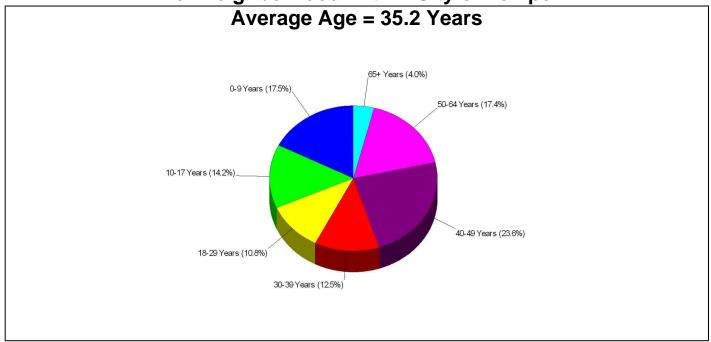




## Income For Neighborhood Within City of Tempe



# Age Breakdown For Neighborhood Within City of Tempe



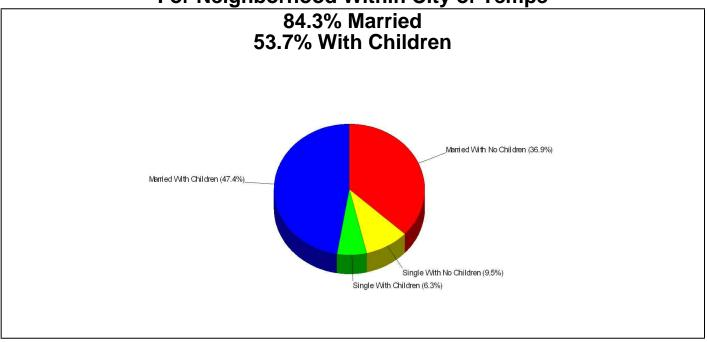




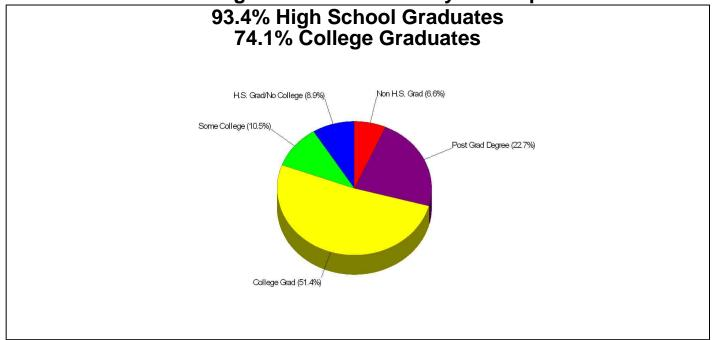
Office: 480-768-9333 email: pwalsh@kw.com Web: PatrickWalsh.homelog.com



Household Characteristics
For Neighborhood Within City of Tempe



# Adult Education Level For Neighborhood Within City of Tempe



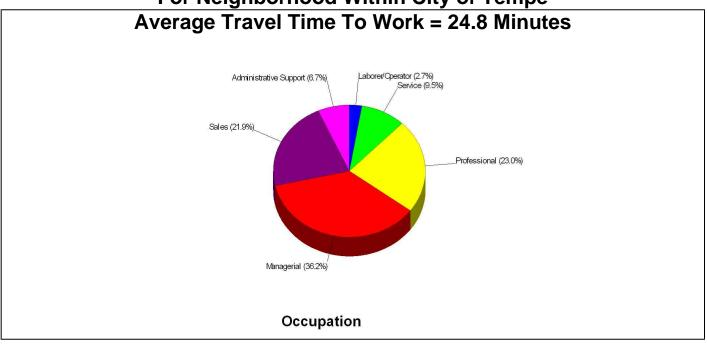




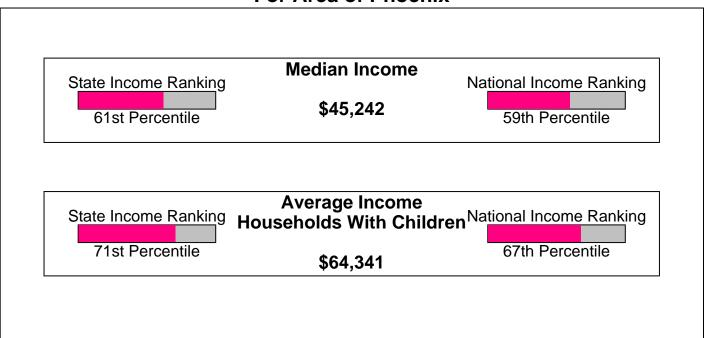
Office: 480-768-9333 email: pwalsh@kw.com Web: PatrickWalsh.homelog.com



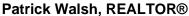
# **Employment**For Neighborhood Within City of Tempe



### Income For Area of Phoenix











# Population For Area of Phoenix

### Population = 3,012,598 Land Area = 1,089.1 Square Miles

State Density Ranking
42nd Percentile

Population Density 2,766 Persons

Per Square Mile

National Density Ranking
59th Percentile

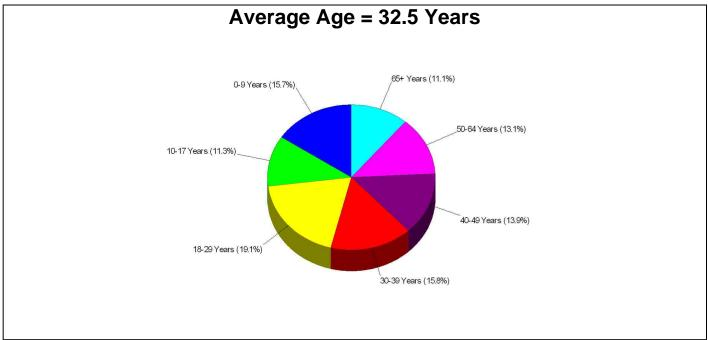
State Growth Ranking
90th Percentile

Population Growth Rate 2.9% Annualized


(Last 5 Years)

National Growth Ranking 95th Percentile

# Age Breakdown For Area of Phoenix



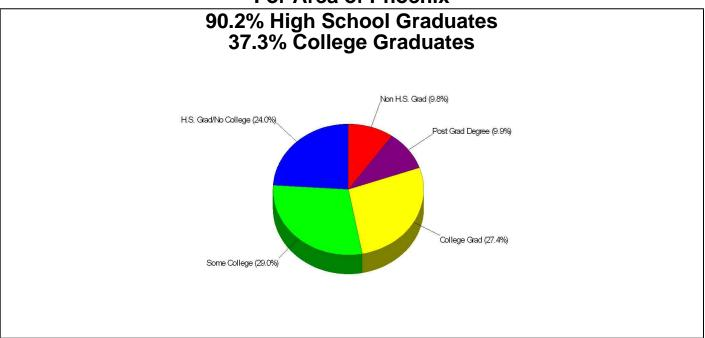




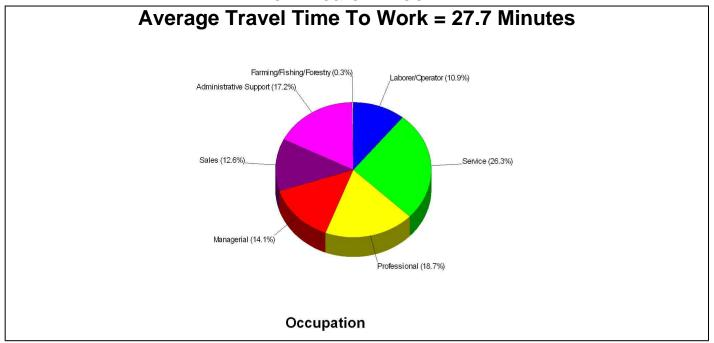





### Adult Education Level For Area of Phoenix



## Employment For Area of Phoenix











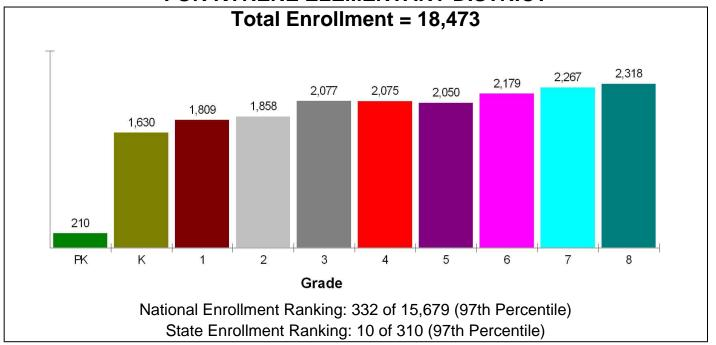
### General Facts FOR KYRENE ELEMENTARY DISTRICT

#### KYRENE ELEMENTARY DISTRICT 8700 S KYRENE ROAD TEMPE, AZ 85284

Type: (480)783-4267 Independent Local District

Grade Range:
Schools:
Teacher:
Students:
Student/Teacher Ratio:
Student/Librarian Ratio:
Secondary Student/Guidance Ratio:
PK - 8
26
1,031
18,473
17.9 To 1
750.9 To 1
Not Available

### Student Enrollment By Grade FOR KYRENE ELEMENTARY DISTRICT



Prepared by Patrick Walsh, REALTOR®





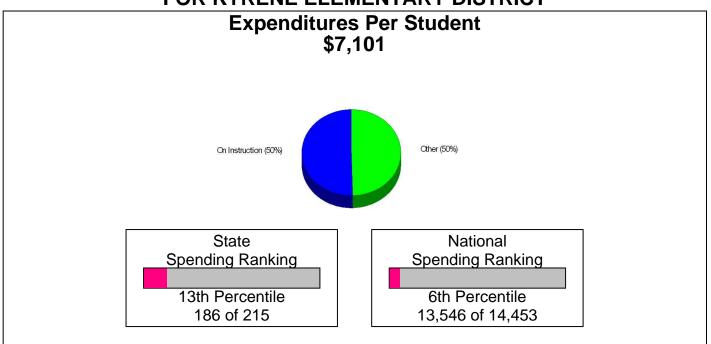
Office: 480-768-9333 email: pwalsh@kw.com Web: PatrickWalsh.homelog.com



### High School Statistics FOR KYRENE ELEMENTARY DISTRICT

Information Not Available For This Area

## School Expenditures FOR KYRENE ELEMENTARY DISTRICT



Prepared by Patrick Walsh, REALTOR®

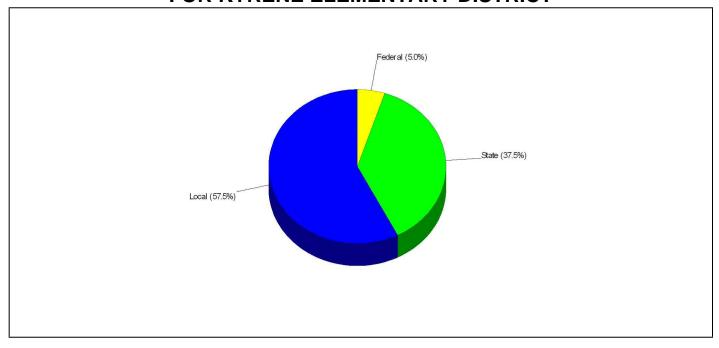





Office: 480-768-9333 email: pwalsh@kw.com Web: PatrickWalsh.homelog.com




# School Funding FOR KYRENE ELEMENTARY DISTRICT





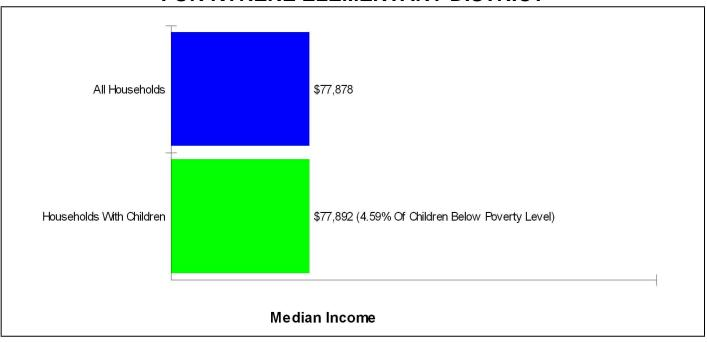




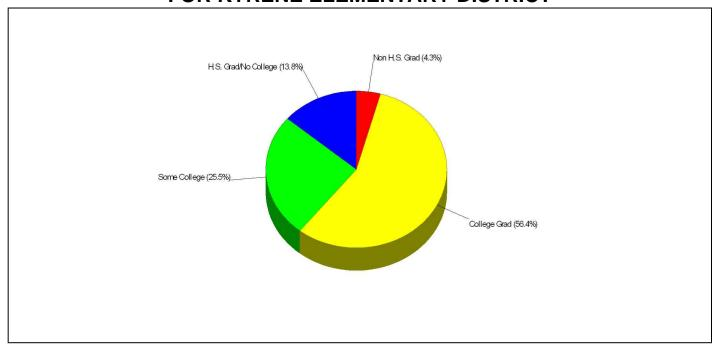





### Income FOR KYRENE ELEMENTARY DISTRICT



## Parent Education Level FOR KYRENE ELEMENTARY DISTRICT











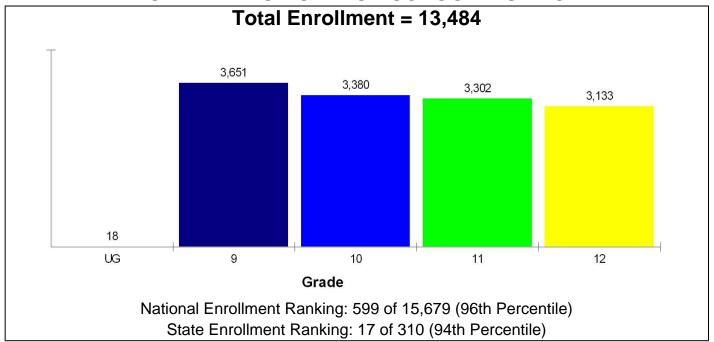
### General Facts FOR TEMPE UNION HIGH SCHOOL DISTRICT

### TEMPE UNION HIGH SCHOOL DISTRICT 500 W GUADALUPE RD TEMPE, AZ 85283

Type: (480)839-0292 Independent Local District

Grade Range: 9 - 12
Schools: 8
Teacher: 663
Students: 13,484
Student/Teacher Ratio: 20.3 To 1
Student/Librarian Ratio: 688.0 To 1
Secondary Student/Guidance Ratio: 406.8 To 1

## Student Enrollment By Grade FOR TEMPE UNION HIGH SCHOOL DISTRICT



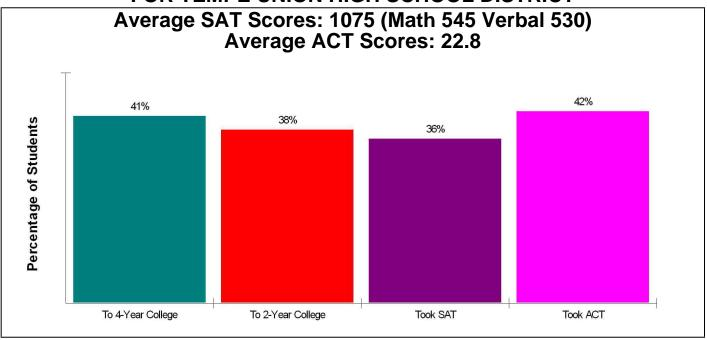




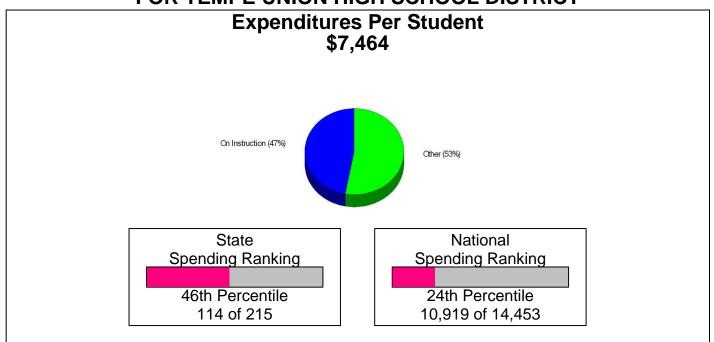
Office: 480-768-9333 email: pwalsh@kw.com Web: PatrickWalsh.homelog.com



## High School Statistics FOR TEMPE UNION HIGH SCHOOL DISTRICT



## School Expenditures FOR TEMPE UNION HIGH SCHOOL DISTRICT



KELLER WILLIAMS

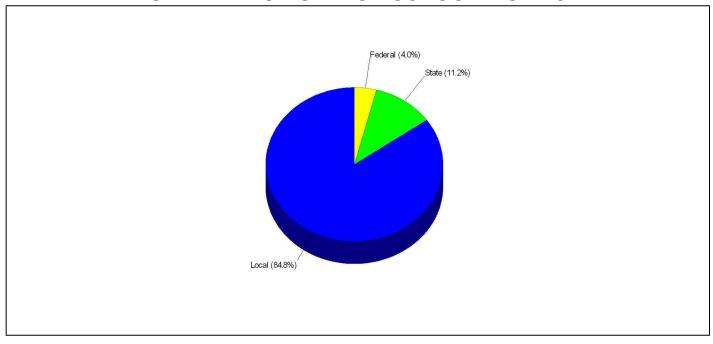
Prepared by Patrick Walsh, REALTOR®




Office: 480-768-9333 email: pwalsh@kw.com Web: PatrickWalsh.homelog.com




# School Funding FOR TEMPE UNION HIGH SCHOOL DISTRICT





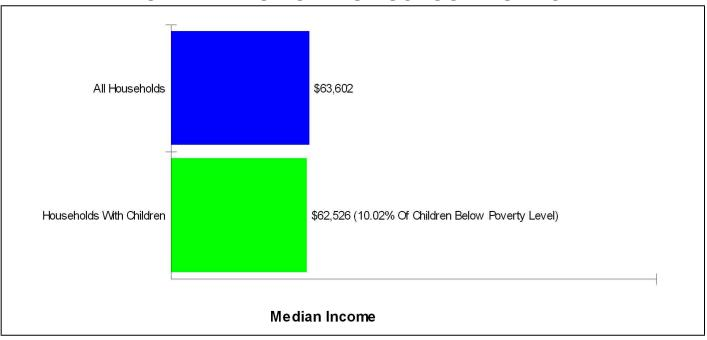




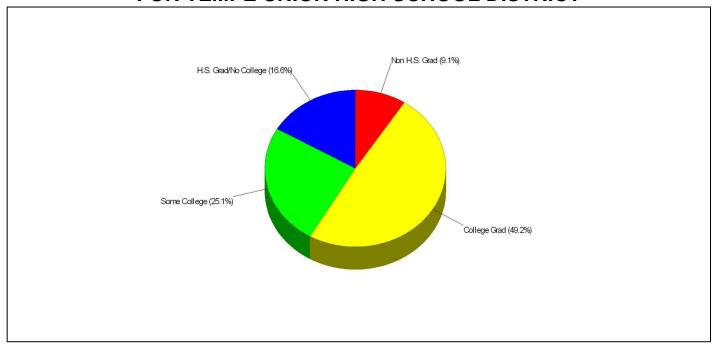




### Income FOR TEMPE UNION HIGH SCHOOL DISTRICT



## Parent Education Level FOR TEMPE UNION HIGH SCHOOL DISTRICT





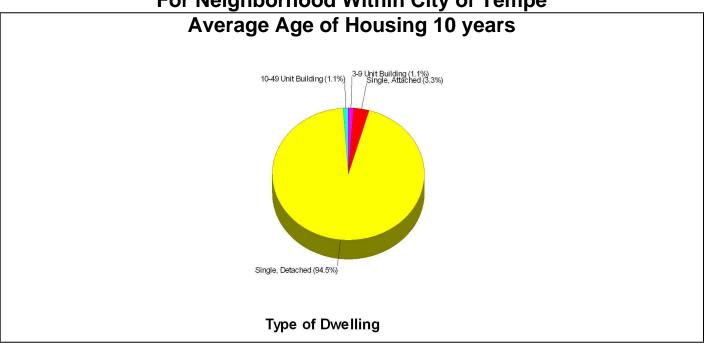
Private Schools  Private School Enrollment= 100% within School District			



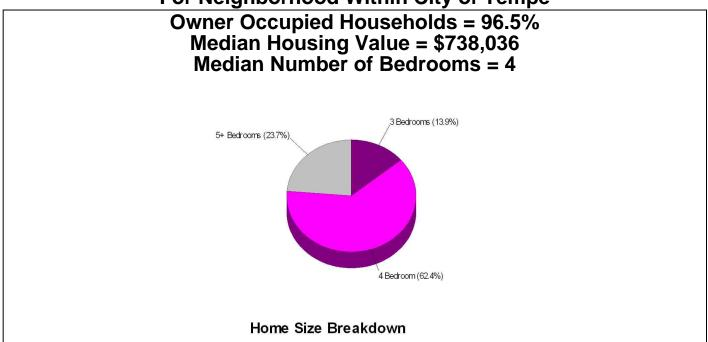
Office: 480-768-9333 email: pwalsh@kw.com Web: PatrickWalsh.homelog.com



# Housing Characteristics For Neighborhood Within City of Tempe



# Home Ownership For Neighborhood Within City of Tempe





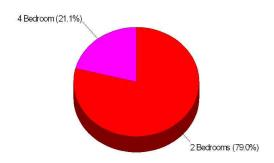


Office: 480-768-9333 email: pwalsh@kw.com Web: PatrickWalsh.homelog.com



# Rental For Neighborhood Within City of Tempe

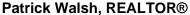
Renter Occupied Households = 3.5% Median Monthly Rent = \$1,208 Median Number of Bedrooms = 2



Home Size Breakdown







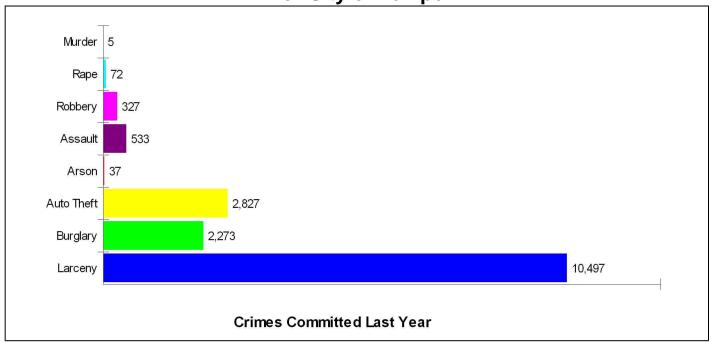





# Home Sales Pricing Pattern (Closest 20)

No Home Sales Pricing Available For This Area

# **Crime Incidents For City of Tempe**



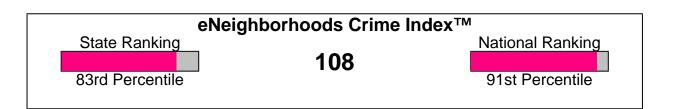
KELLER WILLIAMS





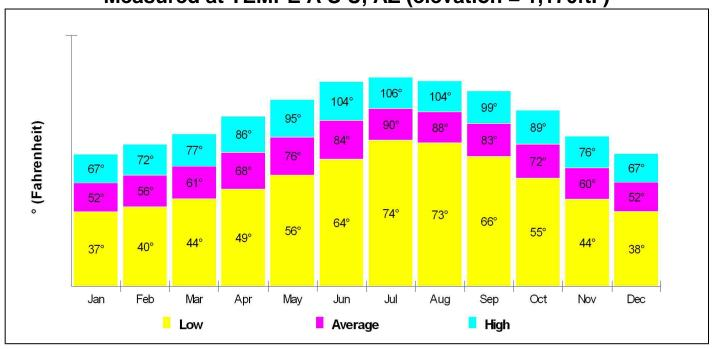


# **Crime Index**For City of Tempe



10.10% Chance Of Being The Victim Of A Crime0.57% Chance Of Being The Victim Of A Bodily Crime

# Temperature Measured at TEMPE A S U, AZ (elevation = 1,170ft.)



Prepared by Patrick Walsh, REALTOR®

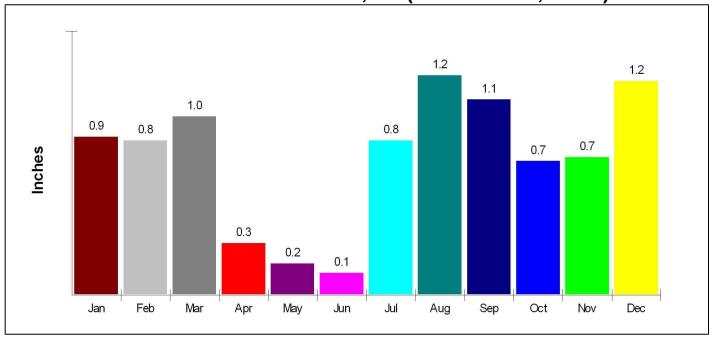




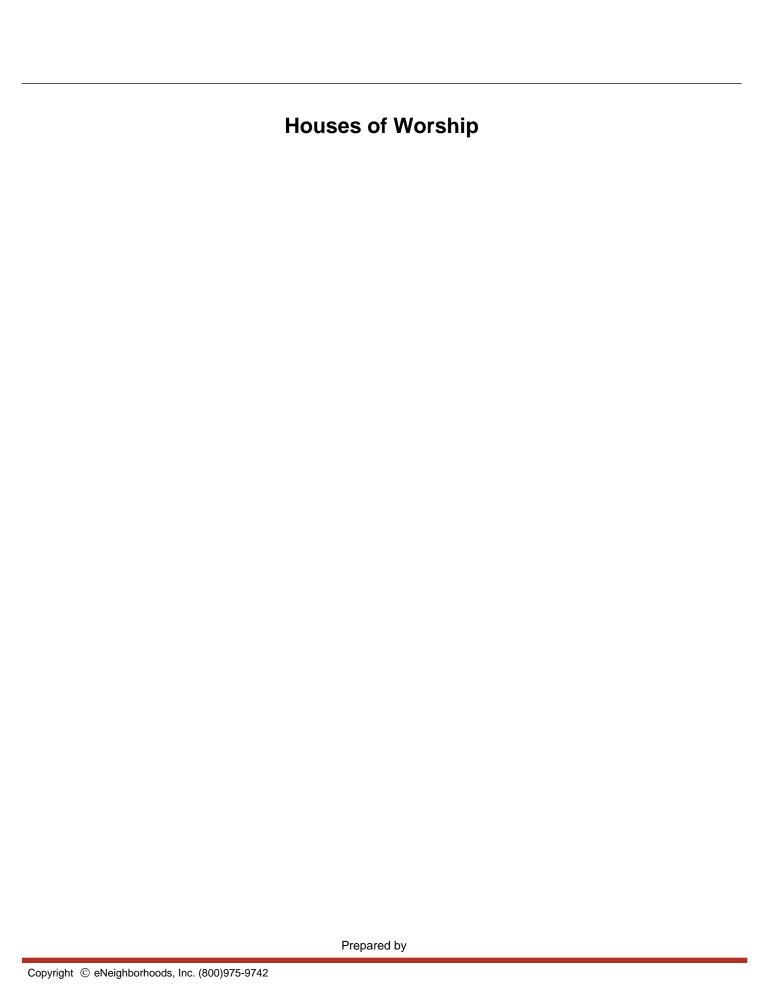
Office: 480-768-9333 email: pwalsh@kw.com Web: PatrickWalsh.homelog.com

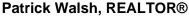


# Average Precipitation Measured at TEMPE A S U, AZ (elevation = 1,170ft.)













### Income For Maricopa County

State Income Ranking

100th Percentile

**Median Income** 

\$47,629

National Income Ranking

87th Percentile

State Income Ranking

100th Percentile

**Average Income** Households With Children National Income Ranking

\$66,581

89th Percentile

**Population** For Maricopa County

Population = 3,635,528Land Area = 9,203.1 Square Miles

State Density Ranking

100th Percentile

**Population Density** 395

Persons Per Square Mile **National Density Ranking** 

91st Percentile

State Growth Ranking

78th Percentile


**Population Growth Rate** 3.4%

Annualized (Last 5 Years) National Growth Ranking

96th Percentile

Prepared by Patrick Walsh, REALTOR®

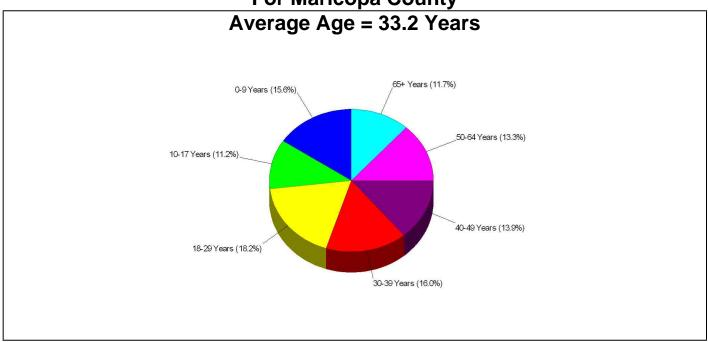




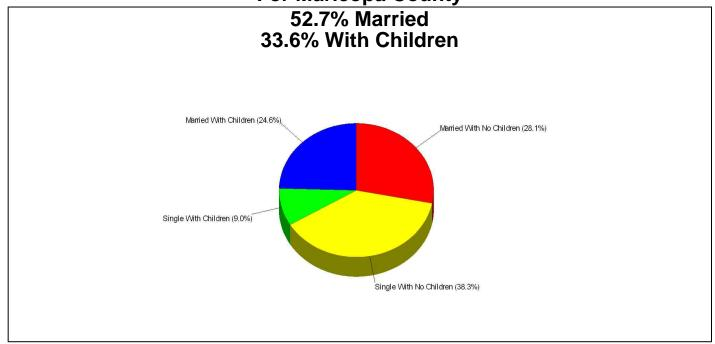





# Age Breakdown For Maricopa County



# Household Characteristics For Maricopa County



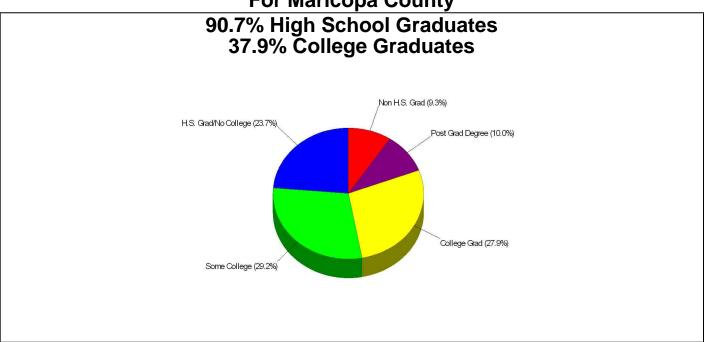




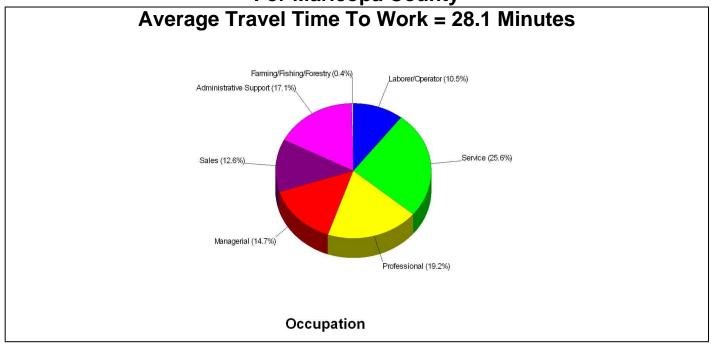




## Adult Education Level For Maricopa County



# **Employment** For Maricopa County







Office: 480-768-9333 email: pwalsh@kw.com Web: PatrickWalsh.homelog.com



### General Facts For Arizona



Median Income: \$41,963 Income (W/Children): \$58,738 Population: 5,939,292

Land Area:
Population Density:
Nickname:

113,635 Square Miles

52 Persons Per Square Mile

Grand Canyon State

Capital: Phoenix

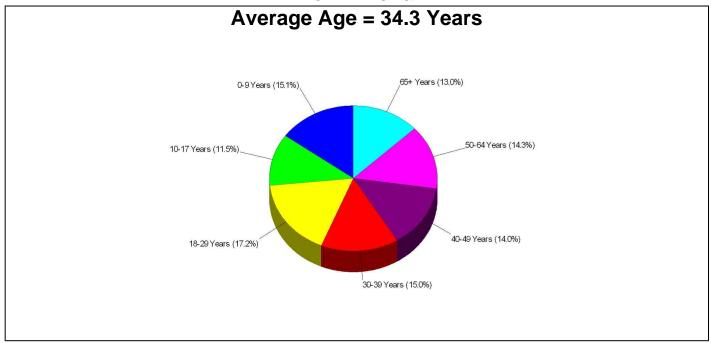
Date of Statehood: February 14, 1912

State Bird: Cactus Wren

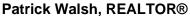
State Flower: Blossom of the Saguaro Cactus

State Tree: Paloverde

### Age Breakdown For Arizona





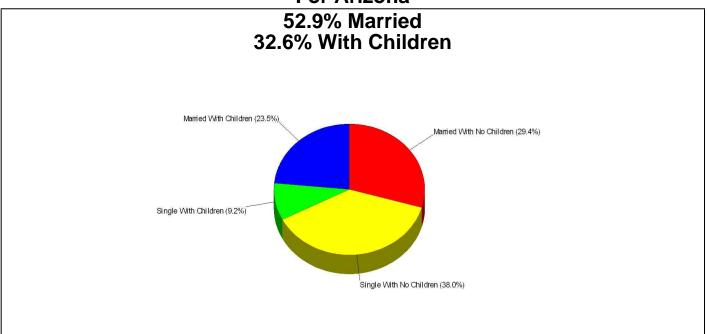




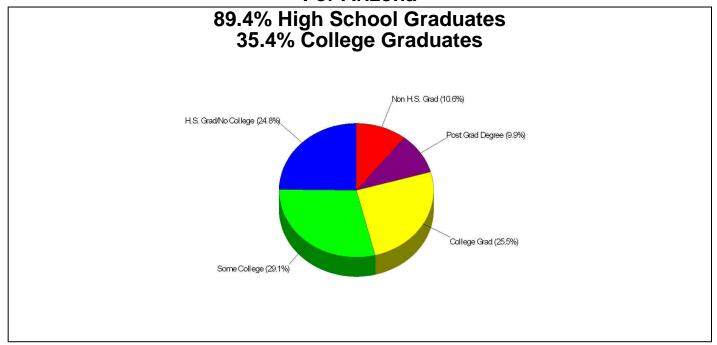


### **Household Characteristics**

#### For Arizona



## Adult Education Level For Arizona







Office: 480-768-9333 email: pwalsh@kw.com Web: PatrickWalsh.homelog.com



# **Employment** For Arizona

